

Light 701 Light source: discharge lamps Serie **SN701** + SSS X YY ZZ Mounting: suspended Technical sheet Rev. B 10-2015 Measures in mm

DESCRIPTION

Dimensions - Area exposed to wind pressure - Weight

Height	Width	Lenght	Diameter	Area esposed to wind (S)	Weight
895 mm	480 mm			0.275 m ²	13.8 Kg

Electrical characteristics (electromagnetic wiring)

Voltage	Frequency	ΙP	Insulation class	Cos φ	Oper. Temp. °C
230V	50Hz	43	CLII □ CLI (on request)	> 0.9	-30 +40

Conformity

CE	2014/35/UE	2014/30/UE	2011/65/UE	(ErP)
	(LVD)	(EMC)	(RoHS)	, ,

Mounting system

- Suitable for suspended mounting.
- Connection with threaded tube male G 3/4" in galvanized steel.

Materials

- Cast aluminun (UNI EN 1706).
- Brass.
- Galvanized steel sheet.
- Acrylic (PMMA).
- Stainless steel fasteners.

Structure - Main components

- Upper frame with hexagonal shape in cast aluminum, for access to the auxiliary and optical compartment, equipped with a threaded tube male G3/4" for mounting to the support. The frame is hinged to the lower frame and is equipped with two small knobs for opening, six infill plates in galvanized steel sheet.
- Lower frame with hexagonal shape in cast aluminum, composed by a basket with six linear vertical arms, and an element with six-arms and decorative terminal.
- Wiring plate in galvanized steel sheet, easily removable.
- Support plate for reflector in white acrylic (PMMA).
- Lateral screens and caseback in acrylic (PMMA), transparent or frosted. Shock resistance: IK06.

Optics

- Reflector mod. 1 - street lighting - Installation on the side of street. Installation on the side of street.

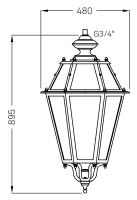
Operations and maintenance

- To opening the light fixture and access to the lamp, wiring and optic compartment, loosen the two small knobs on cover and rotate the lower frame.
- During maintenance operations, no part or component is detached from the structure.
- Electric auxiliaries individually replaceable.
- During installation, follow the instructions for the correct optic orientation on the support.
- Periodic maintenance (about once a year) for external cleaning of the structure and screen from dust and smog, and the control of fastening of all screws, must be performed with light fixture switched off and cold.

Painting

- Standard color is metalized matt dark gray, type Neri.
- Other colours of RAL range on request.
- Information about paint steps used on this product in specific technical sheet.

DRAWINGS AND TECHNICAL INFORMATIONS



Front view



Plan view









Details

Code construction

To configure the complete code of luminaire, add in sequence after **Serie** code, the others parts of code: Ballast-screen (**SSS**) + Optic (**X**) + Lamp predisposition (**YY**) + Wiring type (**ZZ**). See configurations tables on the following page.



Light 701 Screen - Optics - Wirings Discharge lamps source Cod. - - - - SSS X YY ZZ

Technical sheet Rev. B 10-2015

CONFIGURATION WITH ELECTROMAGNETIC WIRINGS

Screens

Cod. SSS	Light fixture series	Materials	Finiture	Shock R.
A09	701	Acrylic (PMMA)	Frosted	IK06
A11	701	Acrylic (PMMA)	Transparent	IK06

Optics

Cod. X	Туре	Lighting classes	Classe IES
1	mod. 1 - Fixed	Street lighting.	Cut-off

- Reflector pressed in aluminum sheet, polished and oxidized. (thickness 1 mm purity 99.90%).
- Lampholder regulable for a optimal positioning of lamp.
- Height of installation: from 4.5 to 6.5 meters.

Wirings (Predisposition for lamps with optical and socket)

Cod. YY	Lamps predisposition	W	Optics	Sockets
32	(MT) Metal halide - (ST) Sodium H.P.	70	1	E27
33	(MT) Metal halide - (ST) Sodium H.P.	100	1	E40
35	(MT) Metal halide - (ST) Sodium H.P.	150	1	E40

- Electromagnetic ballast with high efficiency (CELMA class $\mbox{EEI=A3}$), with thermal protection .
- Electronic ignitor (pulses until to 4.5 KV).
- Power factor correction capacitor.
- Ceramic lamp holders in relation to the type of lamp.
- Electric components on wiring plate easily removable.
- Terminal board for cables with max section of 2,5 mm 2 .

Wirings (Characteristics)

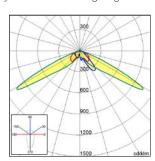
Cod. ZZ	Detail	
14	Insulation class CL II 🔲 - Fuse 250V-T6.3A (5 x 20 mm)	

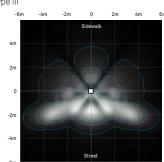
Note

- Use lamps with efficiency \geq di 90 lm/W.
- The lamps are not included in the wiring.
- On request can be realized other wiring configurations.

PHOTOMETRICS OF REFERENCE

Reflector mod. 1 - Transparent screen. Asymmetric for street lighting - Cut off - Type III





Reflector mod. 1 - Frosted screen. Asymmetric for street lighting - Cut off - Type III

